

BIONIQ ROUND ADJUSTABLE TRIMLESS

A35188	-		-	-
base number	LED	Color	Finishes	Ceiling
	Dimming	Temperature	(Diamond)	Thickness

1.To build a product code in our configurator select the specify button on the base model # product page

2. To build a manual product code on this datasheet choose from the options listed below in blue font and add the suffix to the base model #

GENERAL

Series: Bioniq	
Subseries: Bioniq Round Adjustable	
Brand: Prolicht	
Division: Architectural	
Mounting Type: Trimless	
Mounting Location: Ceiling	
Subcategory: Downlight	

PHYSICAL Shape: Round Diameter (mm): 136 Diameter (in): 5 ³ / ₈ Height (in): 5 ³ / ₈ Gailing Thickness (mm): 10/13 5 / 15 / 35
Diameter (mm): 136 Diameter (in): $5\frac{3}{8}$ Height (mm): 136 Height (in): $5\frac{3}{8}$
Diameter (in): $5\frac{3}{8}$ Height (mm): 136 Height (in): $5\frac{3}{8}$
Height (mm): 136 Height (in): 5 3/8
Height (in): 5 3/8
Coiling Thickness (mm): 10 / 12 E / 1E / 2E
Ceiling Thickness (mm): 10 / 12.5 / 15 / 25
Ceiling Thickness (in): 3/8 or 1/2 or 9/16 or 1
Min. Recessing Depth (mm): 150
Min. Recessing Depth (in): 5 1/8
Light Distribution: Adjustable / Downlight

Weight (lbs): 2.24

Fixture Finish: SSR / BKV / CWI / CRY / HAB / LAG / UFT / ITA / RUA / RUR / MIC / FTG / MYG / TWT / LOD / PUS / FRO / FUP / KIA / POP / BLS / SPG / MEY / GOH / GUM / CHC / COM / ABZ / JAG / OBR / MOS / ROR

Fixture Material: Aluminum Die Cast
Cut-out Measurements: 2 140mm / 5 1/2"
Upon Request: Unique Ceiling Thickness

ELECTRICAL

Lamp Type: LED (Zhaga Standard)

Weight (kg): 1.02

Input Wattage (W): 13.2 / 16.5
Total Output Wattage (W): 12.1 / 14.7
Dimming: Tri-Mode (Non-Dimming and Phase Dimming (120Vac only) and 0-10V Dimming)
Driver Included: No
Driver Location: Recessed Housing
Driver Type: Constant Current - Universal
Driver Class: Class 2
Housing: See components
Input Voltage (V): 120 - 277
Constant Current (MA): 350

LED

Number of LEDs: 1

Color Temperature (°K): 2700 / 3000 / 3500 / 4000 Max. Delivered Lumen (lm): 870 / 970 / 1038 / 1060

Nominal Lumen (lm): 960 / 1070 / 1156 / 1180

CRI: >90 CRI

Efficiency (%): 90.5

Lamp Life (hrs): 50000

Upon Request: RGB-W Tunable White Special Color Temperature Special LED

OPTICAL

Reflector°: 10
Beam Angle: Narrow
Adjustability: Rotational 355°; Tilt 30°

Upon Request: Special Beam Angles

RATINGS AND CERTIFICATIONS 382, F 416-247-9319, www.zaneen.com

PROJECT

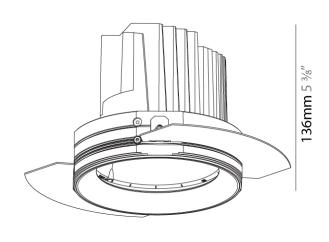
TYPE

SPECIFIER

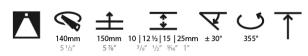
QUANTITY

DATE





Ø 136mm 5 3/8"



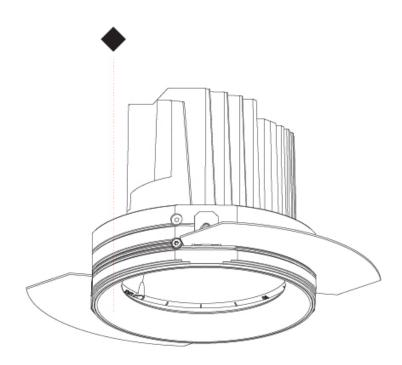




BIONIQ ROUND ADJUSTABLE TRIMLESS

A35188-

PROJECT			
TYPE			
SPECIFIER			_
QUANTITY			_
DATE			_







BIONIQ ROUND SEMI ADJUSTABLE TRIMLESS

A35209	-		-	-
base number	LED	Color	Finishes	Ceiling

1. To build a product code in our configurator select the specify button on the base model # product page

2. To build a manual product code on this datasheet choose from the options listed below in blue font and add the suffix to the base model #

GENERAL

Series: Bioniq	
Subseries: Bioniq Round Semi Adjustable	
Brand: Prolicht	
Division: Architectural	
Mounting Type: Trimless	
Mounting Location: Ceiling	
Subcategory: Downlight	

Mounting Location: Ceiling
Subcategory: Downlight
PHYSICAL
Shape: Round
Diameter (mm): 136
Diameter (in): 5 $\frac{3}{4}$
Height (mm): 136
Height (in): 5 $\frac{3}{8}$
Ceiling Thickness (mm): 10 / 12.5 / 15 / 25
Ceiling Thickness (in): 3/8 or 1/2 or 9/16 or 1
Min. Recessing Depth (mm): 150
Min. Recessing Depth (in): 5 1/8
Light Distribution: Adjustable / Downlight
Weight (kg): 1.04
Weight (lbs): 2.29
Fixture Finish: SSR / BKV / CWI / CRY / HAB / LAG / LIFT / ITA / RLIA / RLIR

 $\verb|MIC/FTG/MYG/TWT/LOD/PUS/FRO/FUP/KIA/POP/BLS/SPG/|$ MEY / GOH / GUM / CHC / COM / ABZ / JAG / OBR / MOS / ROR

Fixture Material: Aluminum Die Cast Cut-out Measurements:

■ 140mm / 5 1/2" Upon Request: Unique Ceiling Thickness

ELECTRICAL Lamp Type: LED (Zhaga Standard) Input Wattage (W): 13.2 / 16.5 Total Output Wattage (W): 12.1 / 14.7 Dimming: Tri-Mode (Non-Dimming and Phase Dimming (120Vac only) and 0-10V Dimming) Driver Included: No Driver Location: Recessed Housing Driver Type: Constant Current - Universal Driver Class: Class 2 Housing: See components Input Voltage (V): 120 - 277 Constant Current (MA): 350

LED

Ni la a	- 6			
Number	OT I	LEL	JS:	J

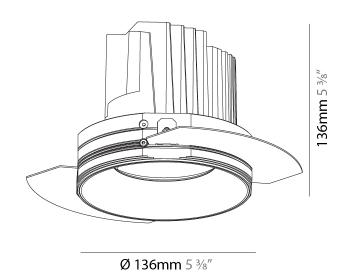
Color Temperature (°K): 2700 / 3000 / 3500 / 4000 Max. Delivered Lumen (lm): 870 / 970 / 1038 / 1060 Nominal Lumen (lm): 960 / 1070 / 1156 / 1180 CRI: >90 CRI Efficiency (%): 90.5 Lamp Life (hrs): 50000 Upon Request: RGB-W Tunable White Special Color Temperature Special LED

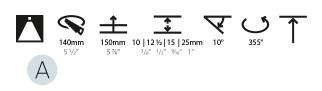
OPTICAL

Reflector°: 10 Adjustability: Rotational 355°; Tilt 10° Upon Request: Special Beam Angles

PROJECT TYPE SPECIFIER QUANTITY DATE







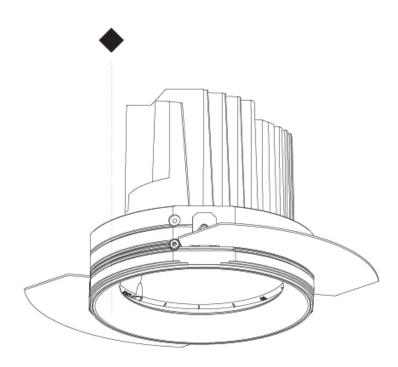
Page 3/6



BIONIQ ROUND SEMI ADJUSTABLE TRIMLESS

A35209-

ROJECT	
YPE	
PECIFIER	
UANTITY	_
ATE	







BIONIQ

DATE		
QUANTITY		
SPECIFIER		
TYPE		
PROJECT		

Fixture Finish



Digital: Not all screens are calibrated the same, and therefore, colors will appear differently betwee Physical: When texture is involved, there will be variations in color, character and tone within a pro



and between product families.



BIONIQ

PROJECT
ТҮРЕ
SPECIFIER
QUANTITY
DATE

LEGEND

				-	' LLED / DCD DCDW / LL
<u></u>	floor-mounted	¥	pivotable	⊛	special LED (upon request) RGB, RGBW, tunable, gold+, meat+, art+, fashion+
7	wall and ceiling: recessed and surface mounted	C	rotating	0	warm dim / natural dimming LED
\uparrow	ceiling-mounted and wall-mounted	Œ	illuminate tilted	0	rechargeable battery powered
\rightarrow	wall-mounted	I	color of suspension cable		fixture with natural vivid LED (upon request)
Y	omni-directional light distribution		length of suspension cable	CRI	color rendering index
À	direct light distribution		reflector degree selection	(K)	color temperature
	direct/indirect light distribution	s s	super spot	LM	lumen (luminous flux)
Y	indirect light distribution	*	lens	₩)	efficacy (lumens per watt)
	asymmetric light distribution	8	lens pack	UGR	Unified Glare Rating (UGR) range from 5-40
	aura light distribution	0	shine ring	*	marine grade (AISI 316 stainless steel)
R	round wall or ceiling cut-out	0	integrated shine ring with diffuser	3	walk on
7	square wall or ceiling cut-out		free individual colors 01-29	②	drive on
4	the supplied jig specifies the cutout dimensions	Ĉ	individual colors: 00 (free of charge), 01-25 (extra charge)	DSC	Dark Sky Compliance
□ ++	minimum distance (meters) lamp - object	♦	luminaire part to be colored (F1)	Ġ	Americans with Disabilities Act (less than 4" off the wall located between 27"-84" from floor)
$\hat{\pm}$	recessed depth		luminaire part to be colored (F2)		lamp protected against explosion
1	ceiling thickness in mm		luminaire part to be colored (F3)		blown glass using traditional methods by master glass blower
1	ceiling thickness selection		luminaire part to be colored (F4)	● ⑨	100
	dimmable DP (phase), DV (0-10V), DD (dali), DS (step-dim)		luminaire part to be colored (F5)		protection class I, protection insulation
₽	included or excluded LED driver/transformer/ control gear	•	color of 3-circuit adaptor		protection class II, protection insulation
8	separately switchable	\odot	indirect diffuser	. .	ETL Certified to UL and CSA Standards
9	sensor	O	direct diffuser	շ (Մ) սո	UL Certified to UL and CSA Standards
	remote control	(1)	ball-proof (upon request)	® :	CSA Certified to UL and CSA Standards
J	available upon request	9	accessory	②	Certified for North American Standards

IP RATING

IP20	protected against ingress of solid bodies greater than 12.5mm (finger)				
IP33	protected against ingress of solid bodies greater than 2.5mm protected against sprays of water up to 60 degrees from the vertical (rain)				
IP40	protected against ingress of solid bodies greater than 1mm (wire) no protection against the ingress of moisture				
IP43	protected against ingress of solid bodies greater than 1mm (wire) protected against sprays of water up to 60 degrees from the vertical (rain)				
IP44	protected against ingress of solid bodies greater than 1mm (wire) protected against water splashed from all directions				
IP54	protected against limited ingress of dust (wet rooms/covered outdoor areas) protected against water splashed from all directions				
IP65	protected against ingress of dust protected against jets of water				
IP66	protected against ingress of dust protected against powerful jets of water or heavy seas				
IP67	protected against ingress of dust protected against immersion of water between 15cm - 1m for 30 minutes				
IP68	protected against ingress of dust protected against immersion of water under pressure for long periods				

IK RATING

above the surface)

IK02	above the surface)			
IK03	protected against 0.35 joules impact (equivalent to 0.25kg mass dropped from 140mm above the surface)			
IK04	protected against 0.5 joules impact (equivalent to 0.25kg mass dropped from 200mm above the surface)			
IK05	protected against 0.7 joules impact (equivalent to 0.25kg mass dropped from 280mm above the surface)			
IKO6	protected against 1 joules impact (equivalent to 0.25kg mass dropped from 400mm above the surface)			
IK07	protected against 2 joules impact (equivalent to 0.5kg mass dropped from 400mm above the surface) $$			
IK08	protected against 5 joules impact (equivalent to 1.7kg mass dropped from 300mm above the surface) $$			
IK09	protected against 10 joules impact (equivalent to 5.0kg mass dropped from 200mm above the surface)			

protected against 20 joules impact (equivalent to 5.0kg mass dropped from 400mm above the surface)

protected against 0.14 joules impact (equivalent to 0.25kg mass dropped from 56mm

protected against 0.2 joules impact (equivalent to 0.25kg mass dropped from 80mm